

Volvo Electric Compact Wheel Loaders 4.5 - 5.4 t

L20 ELECTRIC, L25 ELECTRIC

Volvo Construction Equipment



Welcome to our world

Welcome to a world of industry leading machinery. A world where imagination, hard work and technological innovation will lead the way towards developing a future which is cleaner, smarter, and more connected. A world supported by the enduring values of the Volvo Group. A world of stability, sustainability and innovation. A world which we put our customers at the heart of.

Welcome to the world of Volvo Construction Equipment – we think you're going to like it here.

Small machines, big results

With decades of experience in the design and manufacture of compact excavators and wheel loaders, our range of compact machinery is designed with customer success in mind. Built from the same DNA as large Volvo machinery, our compact range sets the standard for efficiency performance and uptime – complemented by an extensive range of Volvo attachments for maximum versatility.

Building on our proud history, the Volvo Concept Lab continues to create cutting-edge ideas and innovative concepts – such as our award-winning electric compact machines – to ensure we offer our customers machines which deliver big results long into the future.



Solutions for you

Our industry leading machines are just the start of your relationship with Volvo. As your partner, we have developed an extensive range of additional solutions to help you improve uptime, boost productivity and reduce costs.

Designed for your business

Structured across nine blocks, our portfolio of products and services are designed to complement your machine's performance and boost your profitability. Simply put, we offer some of the best guarantees, warranties and technological solutions in the industry today.

There when you need us

Whether you're buying new or used, our global network of dealers and technicians offer around-the-clock support, including machine monitoring and world-class parts availability. It's the basis of everything offered by Volvo Services, so you can be confident we've got you covered right from the start.





Productivity Services



Safety Services



Financial Services



Uptime Services



Rental Services









BUILDING TOMORROW





OPEN UP NEW OPPORTUNITIES

Not only benefiting communities as a whole, the L20 Electric and L25 Electric also create new opportunities for your business. The low noise level means the machines can operate anytime, anywhere – even at night in populated areas. Zero emissions mean that there is no need for costly fume extraction systems when working indoors.



"A lot of job sites will not allow you to start working after a certain hour because of noise restrictions. In this electric loader you can work a night shift without disturbing the neighbours!"

Anthony Coetzer,

Operator at Baltic Sands, INC (USA)

Add power to your business

At Volvo we recognize that a sustainable business is a successful business, and we are proud to offer a range of electric machines to best suit your needs. The L20 Electric and L25 Electric combine the proven Volvo compact wheel loader platform with battery power, providing all the performance you need along with zero-tailpipe emissions and an incredibly low noise level.





A new level of wellness

Operators will experience the world-class cab for which Volvo is renowned, including wide entry, superior visibility and comfort levels, further enhanced thanks to a dramatic reduction in noise, vibration and heat, and no exhaust fumes. This all contributes towards a quieter and cleaner jobsite, improving communication and working conditions for all personnel.

As versatile as ever

Unlock the full potential of your Volvo Electric Compact Wheel Loader and take on a wide variety of jobs with an extensive range of available Volvo Attachments. Versatility is supported by the integrated Volvo Attachment Bracket which enables quick and easy attachment changes from the comfort of the cab.



"With the batteries acting as a counterweight, the L25 Electric can really lift a lot for a compact machine. It's biggest advantage though, is that it's low emission, silent and has minimal vibration. Our operators enjoy working with it."

Silvan Eberhard,

Head of Logistics at Eberhard (Switzerland)

Electric parking brake

Enhance operating comfort thanks to the electric parking brake with hill hold functionality. The system is maintenance-free, saving you time and money.







Proven performance

The Volvo Electric Compact Wheel Loader delivers all the performance you would expect from a wheel loader in this size class, but with less noise and zero-emissions. The machine delivers outstanding lifting and breakout forces, maximum traction as well as unrivalled off-road capability and stability.

Tailor it your way

On top of the ergonomic and intuitive controls, operators benefit from a range of customizable working modes to adapt the behavior of the machine according to the ground conditions, attachment being used and their personal preferences.




See how easy adjusting traction force, auxiliary hydraulic flow as well as sensitivity of the joystick and accelerator pedal is.





A FULL DAY'S WORK

The L20 Electric and L25 Electric can deliver up to 6 hours of active work per charge depending on the environment and task at hand. To find out if an electric Volvo machine is the right fit for your activities, just talk to your dealer, who can help you calculate operating time and the optimum charging solution based on your operation.



The best battery technology

The best machines deserve the best power solutions, which is precisely what you can expect in the Volvo Electric Compact Wheel Loaders, equipped with a lithium-ion 48v battery. Simply put, this is the best technology for the job with a capacity of 40 kW for the L25 Electric, and for the L20 Electric a choice of either a 33 kW battery pack or 40 kW battery pack for a longer runtime. What's more, the battery is designed to deliver up to 2500 full charge cycles, accounting for the full life expectancy of the machine.

Supercharged efficiency

The fully electric driveline of the Volvo Electric Compact Wheel Loader has an energy recovery function which keeps energy losses to a minimum, ensuring the highest levels of efficiency without any compromise on performance. Further energy savings are secured thanks to full LED lighting and auto-shutoff function on the electric motors.

Uptime you can count on

Enter the brave new world of electric machinery with complete confidence thanks to a range of solutions and services from Volvo. Count on the best battery technology, reduced servicing, fast-charging solutions and impressive warranties to give you complete peace of mind that your L20 Electric and L25 Electric will deliver all the performance and uptime which your operation demands.



EMMA: your uptime partner

Stay ahead of charging requirements and ensure your Volvo electric machine is ready for action with our Electric Machine Management Application. 'EMMA' is a web application providing insight into your machine, including charging status, battery level and geographic location. Simply access the application on any internet-connected device to gain valuable information to help you manage the charging process more efficiently and maximize machine uptime.



Here is how a day out with EMMA looks like

Charge from 0 to 100% in 6 hours

The L20 Electric and L25 Electric come with an integrated on-board charger which supplies a 6kW power output to the batteries, allowing the machine to charge from 0 to 100% in under 6 hours. It also comes with the necessary charging cable, plug and adapters to charge from a wall socket or wallbox.

Charge from 0 to 100% in 2 hours

When projects and applications demand faster charging, a range of optional fast off board chargers are available for both indoor and outdoor use. These will charge your Volvo Electric Compact Wheel Loader from 0 to 100% in less than 2 hours and extend your net operating time.



30% less maintenance

Give your uptime a boost and reduce maintenance requirements by 30% thanks to the fully electrified machine, powered by two maintenance-free and water-cooled motors. What's more, the electric motors stop when the machine is not working or moving, eliminating unnecessary wear and idle operating hours.

5 years premium support

In addition to the first-class back-up and support from your Volvo dealer, Volvo CE electric machines come complete with 2-year free servicing and a 2-year full machine warranty. Furthermore, by signing up for a maintenance agreement after year 2, the battery and electronic components are covered free of charge against defects for an additional 3 years.



"I think that the L25 Electric is the world's best machine. It is quiet, smooth, fast and gives no exhaust fumes. The machine is absolutely perfect for us.

The L25 Electric is also efficient as it only uses the battery when driving. Idling does not exist. We can handle a whole shift without having to charge the battery, which means we have not needed to get a fast charger because we manage with a standard charger overnight."

Michael Eng,

Director of Stena Recycling in Borås (Sweden)

Electrifying performance

Open up new opportunities

- Perfect fit for noise sensitive areas
- Ability to work out of standard hours
- Zero-tailpipe emissions: work indoors



Uptime you can count on

- Work a full day Operating time calculator available (contact your dealer)
- Make the most of every charge: fully electric driveline with energy recovery function and auto-shutoff function
- Choice of charging solutions | 0-100% in up to 2 hours
- 2-year free servicing, 2-year full machine warranty

The best battery technology

- Lithium-Ion 48V battery 40kWh (L25 Electric, L20 Electric) or 33 kWh (L20 Electric)
- On-board charging done via Type 2 automotive standard inlet
- Comes with 6kW on-board charger and necessary charging cable, plug and adapters
- Fast charging possibilities
- Can be charged at any State Of Charge (SOC)
- Theft protected fixed battery
- Designed to deliver up to 2500 full charge cycles

30% less maintenance

- Maintenance-free electric motors, featuring auto shutoff to save wear
- Fully electric driveline reduces hydraulic oil need by half
- Easy ground level access to lubrication and maintenance points

Work anything, anywhere

- Perfect fit for confined and narrow spaces
- Wide range of Volvo Attachments
- Attachment bracket with integrated third hydraulic function
- Customizable work modes including traction force, joystick and accelerator pedal sensitivity
- Maximum speed of 20km/h

Proven performance

- High lifting and breakout forces, superior roll-back and dump angles for bucket applications
- 100% parallel movements, outstanding lifting height and forward visibility for fork applications
- Rigid planetary axles, with 100% mechanical differential locks on the front and rear axles, offer maximum traction and minimal tire wear
- Articulating-oscillating center joint provides the best off-road capability and stability







"The L25 Electric is an important milestone in our journey to introduce more electric mobility at AWB Cologne and is certainly fulfilling our expectations. We are managing well with the electric power – even in the cold. Capacity, handling and shovel size – everything fits. So far, there have been no aspects that would make us question our decision. It was definitely the right choice."

Dr. Bert Schröer,

Head of Mobility and Sustainability at AWB Cologne (Germany)





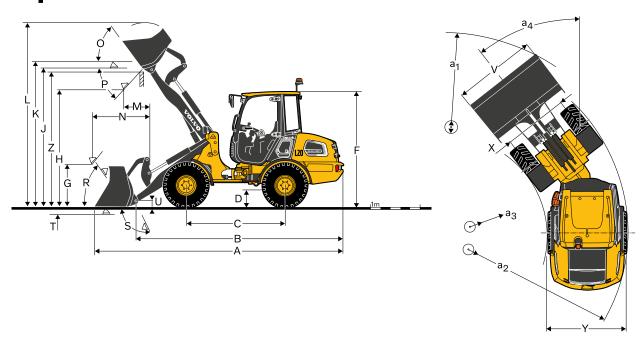


Volvo L20 Electric in detail

Battery type		Lithium-ior
Battery Voltage	V	48
Indicative runtime	hours	Up to 8
	Battery capacity 3	3kWh / 750Al
On board charging time (0-100%):		
230 VAC, 6A	hours	~24
230 VAC, 8A	hours	~18
230 VAC, 10A	hours	~14
230 VAC, 13A	hours	~1
400 VAC, 16A (CEE)	hours	~!
230 VAC, 16A (caravan adapter)	hours	~10
120 VAC, 15A	hours	~1!
240 VAC, 40A	hours	~
Off board fast charging time (0-100%)	6):	
400 VAC, 16A / 9.6kW	hours	~;
400 VAC, 32A / 17.3kW	hours	~1.
	Battery capacity 40	0kWh / 900A
On board charging time (0-100%):		
230 VAC, 6A	hours	~2!
230 VAC, 8A	hours	~2:
230 VAC, 10A	hours	~1
230 VAC, 13A	hours	~1;
400 VAC, 16A (CEE)	hours	~1
230 VAC, 16A (caravan adapter)	hours	~1.
120 VAC, 15A	hours	~2
240 VAC, 40A	hours	~(
Off board fast charging time (0-100%)	6):	
400 VAC, 16A / 9.6kW	hours	~3.
400 VAC, 32A / 17.3kW	hours	~:
	A	uxiliary Batter
Туре		AGN
Voltage	V	1:
Capacity	Ah	50
Electrical motor		
Driveline Motor type		Induction moto
Driveline Motor power (net)	kW	2:
		Permanen
Working Hydraulics Motor type		magne
3 , 2		synchronou
Working Hydraulics Motor power (net)	kW	11010
vvoiking riguraulies iviolor power (fiet)	r.vv	11

Central wet disc brake, hydraulic activated service brake and SAHR (sapplied hydraulically released) parking brake Hydraulic system Thermal controlled oil circuit with integrated cooling system. Electric-Hydraulic control valve: double acting control valve with three spool system. Flow independent and fully controllable via joystick Working pressure max MPa Flow I/min 3rd Hydraulic circuit pressure max MPa Drivetrain Angle of oscillation 5 cocillation at wheel, max. Track Travel speed, forward/reverse 1st gear 1st gear 1st gear 1st year 1st y	
Lift cylinders Tilt cylinders Lift time (loaded) s Lowering time (empty) s Dump time s Fires Size 335/800 Rim 11 Brake system Central wet disc brake, hydraulic activated service brake and SAHR (sapplied hydraulically released) parking brake Hydraulic system Thermal controlled oil circuit with integrated cooling system. Electric-Hydraulic control valve: double acting control valve with three spool system. Flow independent and fully controllable via joystick Working pressure max MPa Flow I/min 3rd Hydraulic circuit pressure max MPa Drivetrain Angle of oscillation ± ° Oscillation at wheel, max. mm Track mm 1 Travel speed, forward/reverse 1st gear km/h Steering System Hydrostatic steering. Central articulating-oscillating joint. Gear pump priority valve Steering cylinders Working pressure MPa Max articulation ± ° Service Refill Hydraulic tank I Transmission oil I Front axle oil I Rear axle oil I Restremal sound level in cab, without cab fan LpA dB Sound level in cab, without cab fan LpA dB External sound level according to ISO 6395 and EU Noise Directive 2000/14/EC LWA dB External sound level	d. Th
Lift cylinders Tilt cylinders Lift time (loaded) s Lowering time (empty) s Dump time s Tires Size 335/800 Rim 11 Brake system Central wet disc brake, hydraulic activated service brake and SAHR (sapplied hydraulically released) parking brake Hydraulic system Thermal controlled oil circuit with integrated cooling system. Electric-Hydraulic control valve: double acting control valve with three spool system. Flow independent and fully controllable via joystick Working pressure max MPa Flow I/min 3rd Hydraulic circuit pressure max MPa Drivetrain Angle of oscillation ± ° Oscillation at wheel, max. mm Track mm 1 Travel speed, forward/reverse 1st gear km/h 2nd gear km/h Steering System Hydrostatic steering. Central articulating-oscillating joint. Gear pump in priority valve Steering cylinders Working pressure MPa Max articulation ± ° Service Refill Hydraulic tank I Transmission oil I Front axle oil I Rear axle oil I Reservace I Sound Level Sound level in cab according to ISO 6395 and EU Noise Directive 2000/14/EC LWA dB External sound level	atic
Tilt cylinders Lift time (loaded) s Lowering time (empty) s Dump time s Size 335/80 Rim 111 Brake system Central wet disc brake, hydraulic activated service brake and SAHR (sapplied hydraulically released) parking brake Hydraulic system Central controlled oil circuit with integrated cooling system. Electric-Hydraulic control valve: double acting control valve with three spool system. Flow independent and fully controllable via joystick Working pressure max MPa Flow I/min 3rd Hydraulic circuit pressure max MPa Drivetrain Angle of oscillation ± ° Oscillation at wheel, max. mm Track mm 1 Track mm 1 Track speed, forward/reverse 1st gear km/h 2nd gear km/h Steering System Hydrostatic steering. Central articulating-oscillating joint. Gear pump in priority valve Steering cylinders Working pressure MPa Max articulation ± ° Service Refill Hydraulic tank I Transmission oil I Front axle oil I Rear axle oil I Rear axle oil I Cab Instrumentation: All important information is located in the operator's field of vision. Sound Level Sound level in cab according to ISO 6395 and EU Noise Directive 2000/14/EC LWA dB External sound level	
Lift time (loaded) s Lowering time (empty) s Dump time s Size 335/80 Rim 11 Brake system Central wet disc brake, hydraulic activated service brake and SAHR (s applied hydraulically released) parking brake Hydraulic system Thermal controlled oil circuit with integrated cooling system. Electric-Hydraulic control valve: double acting control valve with three spool system. Flow independent and fully controllable via joystick Working pressure max MPa Flow I/min 3rd Hydraulic circuit pressure max MPa Drivetrain Angle of oscillation \$\pm\$* oscillation \$\pm\$* oscillation \$\pm\$* oscillation at wheel, max. mm 1 Track mm 1 Travel speed, forward/reverse 1st gear km/h 2nd gear km/h Steering System Hydrostatic steering. Central articulating-oscillating joint. Gear pump priority valve Steering cylinders Working pressure MPa Max articulation \$\pm\$* oscillation \$\pm\$* oscillation Front axle oil I Rear axle oil I	
Lowering time (empty) s Dump time s Tires Size 335/80 Rim 11 Brake system Central wet disc brake, hydraulic activated service brake and SAHR (sapplied hydraulically released) parking brake Hydraulic system Thermal controlled oil circuit with integrated cooling system. Electric-Hydraulic control valve: double acting control valve with three spool system. Flow independent and fully controllable via joystick Working pressure max MPa Flow I/min 3rd Hydraulic circuit pressure max MPa Drivetrain Angle of oscillation \$\pm\$* Oscillation at wheel, max. mm Track Track mm 1 Travel speed, forward/reverse 1st gear km/h 2nd gear km/h Steering System Hydrostatic steering. Central articulating-oscillating joint. Gear pump priority valve Steering cylinders Working pressure MPa Max articulation \$\pm\$* Steering cylinders Working pressure MPa Max articulation \$\pm\$* Steering cylinders Working pressure MPa Max articulation \$\pm\$* Steering cylinders Working pressure MPa I Transmission oil I Front axle oil I Rear	
Dump time s Tires Size 335/80 Rim 11 Brake system Central wet disc brake, hydraulic activated service brake and SAHR (sapplied hydraulically released) parking brake Hydraulic system Thermal controlled oil circuit with integrated cooling system. Electric-Hydraulic control valve: double acting control valve with three spool system. Flow independent and fully controllable via joystick Working pressure max MPa Flow I/min 3rd Hydraulic circuit pressure max MPa Drivetrain Angle of oscillation ‡° Oscillation at wheel, max. mm Track mm 1 Travel speed, forward/reverse 1st gear km/h Steering System Hydrostatic steering. Central articulating-oscillating joint. Gear pump priority valve Steering cylinders Working pressure MPa Max articulation ‡° Service Refill Hydraulic tank I Transmission oil I Front axle oil I Rear axle oil I Rear axle oil I Cab Instrumentation: All important information is located in the operator's field of vision. Sound Level Sound level in cab according to ISO 6396 LpA dB External sound level according to ISO 6395 and EU Noise Directive 2000/14/EC LWA dB External sound level	
Size 335/80 Rim 11 Brake system Central wet disc brake, hydraulic activated service brake and SAHR (sapplied hydraulically released) parking brake Hydraulic system Thermal controlled oil circuit with integrated cooling system. Electric-Hydraulic control valve: double acting control valve with three spool system. Flow independent and fully controllable via joystick Working pressure max MPa Flow I/min 3rd Hydraulic circuit pressure max MPa Drivetrain Angle of oscillation ± ° Oscillation at wheel, max. mm Track mm 1 Travel speed, forward/reverse 1st gear km/h Steering System Hydrostatic steering. Central articulating-oscillating joint. Gear pump priority valve Steering cylinders Working pressure MPa Max articulation ± ° Service Refill Hydraulic tank I Transmission oil I Front axle oil I Rear axle oil I Cab Instrumentation: All important information is located in the operator's field of vision. Sound Level Sound level in cab, without cab fan LpA dB External sound level according to ISO 6395 and EU Noise Directive 2000/14/EC LWA dB External sound level	2.
Rim 118 Parke system Central wet disc brake, hydraulic activated service brake and SAHR (sapplied hydraulically released) parking brake Hydraulic system Thermal controlled oil circuit with integrated cooling system. Electric-Hydraulic control valve: double acting control valve with three spool system. Flow independent and fully controllable via joystick Working pressure max MPa Flow J/min 3rd Hydraulic circuit pressure max MPa Drivetrain Angle of oscillation ± ° Oscillation at wheel, max. mm Track mm 1 Travel speed, forward/reverse 1st gear km/h 2nd gear km/h Steering System Hydrostatic steering. Central articulating-oscillating joint. Gear pump priority valve Steering cylinders Working pressure MPa Max articulation ± ° Service Refill Hydraulic tank I Transmission oil I Front axle oil I Rear axle oil I Rear axle oil I Rear axle oil I Sound Level Sound level in cab according to ISO 6395 and EU Noise Directive 2000/14/EC LwA dB External sound level	
Central wet disc brake, hydraulic activated service brake and SAHR (sapplied hydraulically released) parking brake Hydraulic system Thermal controlled oil circuit with integrated cooling system. Electric-Hydraulic control valve: double acting control valve with three spool system. Flow independent and fully controllable via joystick Working pressure max MPa Flow I/min 3rd Hydraulic circuit pressure max MPa Drivetrain Angle of oscillation \$\frac{1}{2}\$ oscillation Track mm Track mm 1 Travel speed, forward/reverse 1st gear km/h 2nd gear km/h Steering System Hydrostatic steering. Central articulating-oscillating joint. Gear pump priority valve Steering cylinders Working pressure MPa Max articulation \$\frac{1}{2}\$ oscillation \$\frac{1}{2}\$ os	R1
Central wet disc brake, hydraulic activated service brake and SAHR (sapplied hydraulically released) parking brake Hydraulic system Thermal controlled oil circuit with integrated cooling system. Electric-Hydraulic control valve: double acting control valve with three spool system. Flow independent and fully controllable via joystick Working pressure max MPa Flow I/min 3rd Hydraulic circuit pressure max MPa Drivetrain Angle of oscillation \$\frac{1}{2}\$ oscillation Track mm Track mm 1 Travel speed, forward/reverse 1st gear km/h 2nd gear km/h Steering System Hydrostatic steering. Central articulating-oscillating joint. Gear pump priority valve Steering cylinders Working pressure MPa Max articulation \$\frac{1}{2}\$ oscillation \$\frac{1}{2}\$ os	1 x 1
Central wet disc brake, hydraulic activated service brake and SAHR (sapplied hydraulically released) parking brake Hydraulic system Thermal controlled oil circuit with integrated cooling system. Electric-Hydraulic control valve: double acting control valve with three spool system. Flow independent and fully controllable via joystick Working pressure max MPa Flow I/min 3rd Hydraulic circuit pressure max MPa Drivetrain Angle of oscillation \$\frac{\pi^{\text{o}}}{\text{o}}\$ Coscillation at wheel, max. mm Track mm 1 Travel speed, forward/reverse 1st gear km/h Steering System Hydrostatic steering. Central articulating-oscillating joint. Gear pump priority valve Steering cylinders Working pressure MPa Max articulation \$\frac{\pi^{\text{o}}}{\pi^{\text{o}}}\$ Service Refill Hydraulic tank I ransmission oil I ront axle oil Rear axle oil I l Rear axle oil I cab Instrumentation: All important information is located in the operator's field of vision. Sound Level Sound level in cab according to ISO 6395 LpA dB Sxternal sound level according to ISO 6395 and EU Noise Directive 2000/14/EC LWA dB External sound level	
Thermal controlled oil circuit with integrated cooling system. Electric-Hydraulic control valve: double acting control valve with three spool system. Flow independent and fully controllable via joystick Working pressure max MPa Flow I/min 3rd Hydraulic circuit pressure max MPa Drivetrain Angle of oscillation ± ° Oscillation at wheel, max. mm Track mm 1 Travel speed, forward/reverse 1st gear km/h 2nd gear km/h Steering System Hydrostatic steering. Central articulating-oscillating joint. Gear pump priority valve Steering cylinders Working pressure MPa Max articulation ± ° Service Refill Hydraulic tank I Transmission oil I Front axle oil I Rear axle oil I Rear axle oil I Cab Instrumentation: All important information is located in the operator's field of vision. Sound Level Sound level in cab according to ISO 6395 and EU Noise Directive 2000/14/EC LWA dB External sound level LWA dB External sound level	prin
Hydraulic control valve: double acting control valve with three spool system. Flow independent and fully controllable via joystick Working pressure max MPa Flow J/min 3rd Hydraulic circuit pressure max MPa Drivetrain Angle of oscillation	
Flow I/min 3rd Hydraulic circuit pressure max MPa Drivetrain Angle of oscillation ± ° Oscillation at wheel, max. mm Track mm 1 Travel speed, forward/reverse 1st gear km/h 2nd gear km/h Steering System Hydrostatic steering. Central articulating-oscillating joint. Gear pump priority valve Steering cylinders Working pressure MPa Max articulation ± ° Service Refill Hydraulic tank I Transmission oil I Front axle oil I Rear axle oil I Cab Instrumentation: All important information is located in the operator's field of vision. Sound Level Sound level in cab according to ISO 6396 L _{pA} dB Sound level in cab, without cab fan L _{pA} dB External sound level according to ISO 6395 and EU Noise Directive 2000/14/EC L _{WA} dB External sound level	
Angle of oscillation Angle of oscillation Socillation at wheel, max. Track	2
Angle of oscillation Angle of oscillation Descillation at wheel, max. Track Track Travel speed, forward/reverse 1st gear Sear Seering System Hydrostatic steering. Central articulating-oscillating joint. Gear pump priority valve Steering cylinders Working pressure MPa Max articulation Service Refill Hydraulic tank I Transmission oil I Front axle oil I Rear axle oil I Cab Instrumentation: All important information is located in the operator's field of vision. Sound Level Sound level in cab according to ISO 6396 L _{pA} Sound level in cab, without cab fan L _{pA} Service Directive 2000/14/EC L _{WA} BE External sound level	5
Angle of oscillation Oscillation at wheel, max. mm Track mm 1 Travel speed, forward/reverse 1st gear skm/h 2nd gear Hydrostatic steering. Central articulating-oscillating joint. Gear pump priority valve Steering cylinders Working pressure MPa Max articulation Service Refill Hydraulic tank Transmission oil Front axle oil Rear axle oil Instrumentation: All important information is located in the operator's field of vision. Sound Level Sound level in cab according to ISO 6396 L _{pA} Sound level in cab, without cab fan L _{pA} B External sound level according to ISO 6395 and EU Noise Directive 2000/14/EC L _{WA} dB External sound level	17.
Oscillation at wheel, max. mm Track mm 1 Travel speed, forward/reverse 1st gear km/h 2nd gear km/h Steering System Hydrostatic steering. Central articulating-oscillating joint. Gear pump priority valve Steering cylinders Working pressure MPa Max articulation ± ° Service Refill Hydraulic tank I Transmission oil I Front axle oil I Rear axle oil I Cab Instrumentation: All important information is located in the operator's field of vision. Sound Level Sound level in cab according to ISO 6396 L _{pA} dB Sound level in cab, without cab fan L _{pA} dB External sound level according to ISO 6395 and EU Noise Directive 2000/14/EC L _{WA} dB External sound level	
Track mm 1 Travel speed, forward/reverse 1st gear km/h 2nd gear km/h Steering System Hydrostatic steering. Central articulating-oscillating joint. Gear pump priority valve Steering cylinders Working pressure MPa Max articulation ± ° Service Refill Hydraulic tank I Transmission oil I Front axle oil I Rear axle oil I Cab Instrumentation: All important information is located in the operator's field of vision. Sound Level Sound level in cab according to ISO 6396 LpA dB Sound level in cab, without cab fan LpA dB External sound level according to ISO 6395 and EU Noise Directive 2000/14/EC LWA dB External sound level	1
Travel speed, forward/reverse 1st gear km/h 2nd gear km/h Steering System Hydrostatic steering. Central articulating-oscillating joint. Gear pump priority valve Steering cylinders Working pressure MPa Max articulation ± ° Service Refill Hydraulic tank I Transmission oil I Front axle oil I Rear axle oil I Cab Instrumentation: All important information is located in the operator's field of vision. Sound Level Sound level in cab according to ISO 6396 LpA dB Sound level in cab, without cab fan LpA dB External sound level according to ISO 6395 and EU Noise Directive 2000/14/EC LWA dB External sound level	22
1st gear km/h 2nd gear km/h Steering System Hydrostatic steering. Central articulating-oscillating joint. Gear pump priority valve Steering cylinders Working pressure MPa Max articulation ±° Service Refill Hydraulic tank I Transmission oil I Front axle oil I Rear axle oil I Cab Instrumentation: All important information is located in the operator's field of vision. Sound Level Sound level in cab according to ISO 6396 LpA dB Sound level in cab, without cab fan LpA dB External sound level according to ISO 6395 and EU Noise Directive 2000/14/EC LWA dB External sound level	30
2nd gear km/h Steering System Hydrostatic steering. Central articulating-oscillating joint. Gear pump priority valve Steering cylinders Working pressure MPa Max articulation ±° Service Refill Hydraulic tank I Transmission oil I Front axle oil I Rear axle oil I Cab Instrumentation: All important information is located in the operator's field of vision. Sound Level Sound level in cab according to ISO 6396 LpA dB Sound level in cab, without cab fan LpA dB External sound level according to ISO 6395 and EU Noise Directive 2000/14/EC LwA dB External sound level	
Steering System Hydrostatic steering. Central articulating-oscillating joint. Gear pump priority valve Steering cylinders Working pressure MPa Max articulation ± ° Service Refill Hydraulic tank I Transmission oil I I Front axle oil I I Rear axle oil I I Cab Instrumentation: All important information is located in the operator's field of vision. Sound Level Sound level in cab according to ISO 6396 LpA dB Sound level in cab, without cab fan LpA dB External sound level according to ISO 6395 and EU Noise Directive 2000/14/EC LWA dB External sound level	
Hydrostatic steering. Central articulating-oscillating joint. Gear pump priority valve Steering cylinders Working pressure MPa Max articulation ± ° Service Refill Hydraulic tank I Transmission oil I Front axle oil I Rear axle oil I Cab Instrumentation: All important information is located in the operator's field of vision. Sound Level Sound level in cab according to ISO 6396 L _{pA} dB Sound level in cab, without cab fan L _{pA} dB External sound level according to ISO 6395 and EU Noise Directive 2000/14/EC L _{WA} dB External sound level	2
priority valve Steering cylinders Working pressure MPa Max articulation ± ° Service Refill Hydraulic tank I Transmission oil I Front axle oil I Rear axle oil I Cab Instrumentation: All important information is located in the operator's field of vision. Sound Level Sound level in cab according to ISO 6396 L _{pA} dB Sound level in cab, without cab fan L _{pA} dB External sound level according to ISO 6395 and EU Noise Directive 2000/14/EC L _{WA} dB External sound level	
Morking pressure MPa Max articulation ± ° Service Refill Hydraulic tank Transmission oil Front axle oil Rear axle oil Instrumentation: All important information is located in the operator's field of vision. Sound Level Sound level in cab according to ISO 6396 LpA Sound level in cab, without cab fan LpA dB External sound level according to ISO 6395 and EU Noise Directive 2000/14/EC LWA dB External sound level	with
Max articulation ± ° Service Refill Hydraulic tank I Transmission oil I Front axle oil I Rear axle oil I Cab Instrumentation: All important information is located in the operator's field of vision. Sound Level Sound level in cab according to ISO 6396 L _{pA} dB Sound level in cab, without cab fan L _{pA} dB External sound level according to ISO 6395 and EU Noise Directive 2000/14/EC L _{WA} dB External sound level	
Service Refill Hydraulic tank I Transmission oil Front axle oil Rear axle oil I Sound Level Sound Level in cab according to ISO 6396 LpA Sound level in cab, without cab fan LpA dB External sound level according to ISO 6395 and EU Noise Directive 2000/14/EC LwA dB External sound level	1
Hydraulic tank I Transmission oil I Front axle oil I Rear axle oil I Cab Instrumentation: All important information is located in the operator's field of vision. Sound Level Sound level in cab according to ISO 6396 L _{pA} dB Sound level in cab, without cab fan L _{pA} dB External sound level according to ISO 6395 and EU Noise Directive 2000/14/EC L _{WA} dB External sound level	3
Transmission oil I Front axle oil I Rear axle oil I Rear axle oil I Cab Instrumentation: All important information is located in the operator's field of vision. Sound Level Sound level in cab according to ISO 6396 L _{pA} dB Sound level in cab, without cab fan L _{pA} dB External sound level according to ISO 6395 and EU Noise Directive 2000/14/EC L _{WA} dB External sound level	
Front axle oil I Rear axle oil I Cab Instrumentation: All important information is located in the operator's field of vision. Sound Level Sound level in cab according to ISO 6396 L _{pA} dB Sound level in cab, without cab fan L _{pA} dB External sound level according to ISO 6395 and EU Noise Directive 2000/14/EC L _{WA} dB External sound level	40.
Rear axle oil I Cab Instrumentation: All important information is located in the operator's field of vision. Sound Level Sound level in cab according to ISO 6396 L _{pA} dB Sound level in cab, without cab fan L _{pA} dB External sound level according to ISO 6395 and EU Noise Directive 2000/14/EC L _{WA} dB External sound level	0.
Instrumentation: All important information is located in the operator's field of vision. Sound Level Sound level in cab according to ISO 6396 L _{pA} dB Sound level in cab, without cab fan L _{pA} dB External sound level according to ISO 6395 and EU Noise Directive 2000/14/EC L _{WA} dB External sound level	3.
Instrumentation: All important information is located in the operator's field of vision. Sound Level Sound level in cab according to ISO 6396 L _{pA} dB Sound level in cab, without cab fan L _{pA} dB External sound level according to ISO 6395 and EU Noise Directive 2000/14/EC L _{WA} dB External sound level	4
field of vision. Sound Level Sound level in cab according to ISO 6396 L _{pA} dB Sound level in cab, without cab fan L _{pA} dB External sound level according to ISO 6395 and EU Noise Directive 2000/14/EC L _{WA} dB External sound level	
Sound level in cab according to ISO 6396 $L_{pA} \qquad \qquad dB$ Sound level in cab, without cab fan $L_{pA} \qquad \qquad dB$ External sound level according to ISO 6395 and EU Noise Directive 2000/14/EC $L_{WA} \qquad \qquad dB$ External sound level	S
L _{pA} dB Sound level in cab, without cab fan L _{pA} dB External sound level according to ISO 6395 and EU Noise Directive 2000/14/EC L _{WA} dB External sound level	
Sound level in cab, without cab fan \$\$L_{pA}\$ dB \$\$External sound level according to ISO 6395 and EU Noise Directive 2000/14/EC \$\$L_{WA}\$ dB \$\$External sound level	
L _{pA} dB External sound level according to ISO 6395 and EU Noise Directive 2000/14/EC L _{WA} dB External sound level	7
External sound level according to ISO 6395 and EU Noise Directive 2000/14/EC LWA dB External sound level	
L _{WA} dB External sound level	59.
External sound level	8
	J
L_{WA} dB	86.

Specifications



		General	Purpose	Light Material	4 in 1
Bucket type L20 Electric with P-Kinematics and 335/80R18 tires			The state of the s		
Capacity heaped	m³	0.8	0.9	1.2	0.65
Material density	kg/m³	1900	1700	1200	2 100
Static tipping load, straight (ISO 14397)	kg	3 450	3 500	3 300	3 450
Static tipping load, full turn 38° (ISO 14397)	kg	3 050	3 100	2 950	3 050
Hydraulic lifting capacity, max.	kN	35	34	34	33
Breakout force	kN	35	34	28	40
A Total length	mm	5 120	5 300	5 300	5 035
L Lift height, max.	mm	4 170	4 175	4 300	4 060
V Bucket width	mm	1 650	1800	1800	1 650
a ₁ Clearance circle	mm	8 390	8 540	8 550	8 340
T Digging depth	mm	45	45	40	70
H Dump height, 45°	mm	2 350	2 340	2 340	2 400
M Reach at max. height	mm	800	810	810	690
N Reach, max.	mm	1 630	1 640	1 640	1520
Operating weight	kg	4 550	4 600	4 700	4 700

DIME	DIMENSIONS				
	L20 Electric with P-Kinematics and 335/80 R18 tyres				
В	mm	4 280			
С	mm	2 050			
D	mm	290			
F	mm	2 480			
G	mm	690			
J	mm	2 980			
K	mm	3 140			
0	0	56			
Р	0	42			
R	0	56			
S	0	65			
U	mm	145			
Χ	mm	1 300			
Υ	mm	1 635			
Z	mm	2 905			
аз	mm	2 100			
a ₂	mm	3 890			
a4	٥	±38			

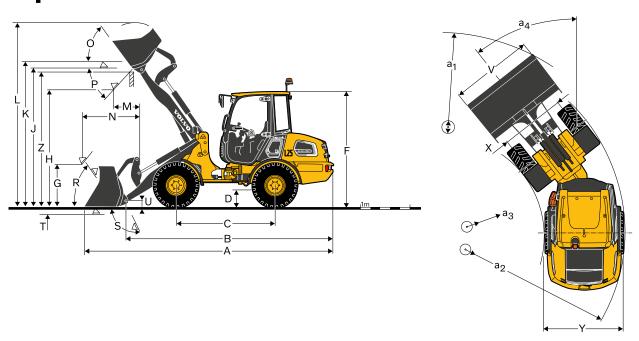
L20 Electric P-Kinematics				
Data with loading fork Centre of gravity 500 mm		The state of the s		
Tipping load, full turn (ISO / DIS)	kg	2 250		
Payload according to EN 474-3, 60/80%	kg	1350/1800		

Volvo L25 Electric in detail

Electrical System		
Battery type		Lithium-ion
Battery Voltage	V	48
Battery capacity	kWh	40
	Ah	750
Indicative runtime	hours	Up to 8
On board charging time (0-100%):		
230 VAC, 6A	hours	~29
230 VAC, 8A	hours	~22
230 VAC, 10A	hours	~17
230 VAC, 13A	hours	~13
120 VAC, 15A	hours	~23
400 VAC, 16A (CEE)	hours	~6
230 VAC, 16A (caravan adapter)	hours	~10
240 VAC, 40A	hours	~6
Off board fast charging time (0-100%):		
400 VAC, 16A / 9.6kW	hours	~3.5
400 VAC, 32A / 17.3kW	hours	~2
	Aı	uxiliary Battery
Type		AGM
Voltage	V	12
Capacity	Ah	50
Electrical motor		
Driveline Motor type		Induction motor
Driveline Motor power (net)	kW	22
Working Hydraulies Motor type		Permanent
Working Hydraulics Motor type		synchronous
Working Hydraulics Motor power (net)	kW	synchronous
Working Hydraulics Motor power (net)	kW	synchronous motor
	kW	motor
Working Hydraulics Motor power (net)	allel lift with t bracket are d k tines and fo equipped witl	synchronous motor 14 he loading esigned for an ork tines end. n long guide
Working Hydraulics Motor power (net) Linkage L25 Electric P-Kinematics The parallel linkage system offers 100% para fork. The linkage system and the attachment excellent visibility to the front attachment, for The Volvo Attachment Bracket P (parallel) is e	allel lift with t bracket are d k tines and fo equipped witl	synchronous motor 14 he loading esigned for an ork tines end. n long guide
Working Hydraulics Motor power (net) Linkage L25 Electric P-Kinematics The parallel linkage system offers 100% para fork. The linkage system and the attachment excellent visibility to the front attachment, for The Volvo Attachment Bracket P (parallel) is epins and an additional sealing ring for protect	allel lift with t bracket are d k tines and fo equipped witl	synchronous motor 14 he loading esigned for an ork tines end. n long guide ust and mud.
Working Hydraulics Motor power (net) Linkage L25 Electric P-Kinematics The parallel linkage system offers 100% para fork. The linkage system and the attachment excellent visibility to the front attachment, for The Volvo Attachment Bracket P (parallel) is epins and an additional sealing ring for protect Linkage system	allel lift with t bracket are d k tines and fo equipped witl	he loading esigned for an ork tines end. n long guide ust and mud.
Working Hydraulics Motor power (net) Linkage L25 Electric P-Kinematics The parallel linkage system offers 100% para fork. The linkage system and the attachment excellent visibility to the front attachment, for The Volvo Attachment Bracket P (parallel) is epins and an additional sealing ring for protect Linkage system Lift cylinders	allel lift with t bracket are d k tines and fo equipped witl	he loading esigned for an ork tines end. n long guide ust and mud.
Working Hydraulics Motor power (net) Linkage L25 Electric P-Kinematics The parallel linkage system offers 100% para fork. The linkage system and the attachment excellent visibility to the front attachment, for The Volvo Attachment Bracket P (parallel) is epins and an additional sealing ring for protect Linkage system Lift cylinders Tilt cylinders	allel lift with t bracket are d rk tines and fr equipped witl ion against d	he loading esigned for an ork tines end. n long guide ust and mud.
Working Hydraulics Motor power (net) Linkage L25 Electric P-Kinematics The parallel linkage system offers 100% para fork. The linkage system and the attachment excellent visibility to the front attachment, for The Volvo Attachment Bracket P (parallel) is epins and an additional sealing ring for protect Linkage system Lift cylinders Tilt cylinders Lift time (loaded)	allel lift with t bracket are d k tines and fi equipped with ion against d	he loading esigned for an ork tines end. n long guide ust and mud.
Working Hydraulics Motor power (net) Linkage L25 Electric P-Kinematics The parallel linkage system offers 100% parafork. The linkage system and the attachment excellent visibility to the front attachment, for The Volvo Attachment Bracket P (parallel) is epins and an additional sealing ring for protect Linkage system Lift cylinders Tilt cylinders Lift time (loaded) Lowering time (empty) Dump time	allel lift with t bracket are d k tines and fi equipped with ion against d s s	synchronous motor 14 he loading esigned for an ork tines end. h long guide ust and mud. P
Working Hydraulics Motor power (net) Linkage L25 Electric P-Kinematics The parallel linkage system offers 100% parafork. The linkage system and the attachment excellent visibility to the front attachment, for The Volvo Attachment Bracket P (parallel) is epins and an additional sealing ring for protect Linkage system Lift cylinders Tilt cylinders Lift time (loaded) Lowering time (empty) Dump time	allel lift with t bracket are d k tines and fr equipped with ion against d s s s	synchronous motor 14 he loading esigned for an ork tines end. n long guide ust and mud. P 1 6 4 2.5
Working Hydraulics Motor power (net) Linkage L25 Electric P-Kinematics The parallel linkage system offers 100% para fork. The linkage system and the attachment excellent visibility to the front attachment, for The Volvo Attachment Bracket P (parallel) is epins and an additional sealing ring for protect Linkage system Lift cylinders Tilt cylinders Lift time (loaded) Lowering time (empty) Dump time L25 Electric Z-Kinematics Z-bar linkage providing high breakout force to	allel lift with t bracket are d k tines and fr equipped with ion against d s s s	synchronous motor 14 he loading esigned for an ork tines end. h long guide ust and mud. P 1 6 4 2.5 and also paralle ematics.
Working Hydraulics Motor power (net) Linkage L25 Electric P-Kinematics The parallel linkage system offers 100% para fork. The linkage system and the attachment excellent visibility to the front attachment, for The Volvo Attachment Bracket P (parallel) is epins and an additional sealing ring for protect Linkage system Lift cylinders Tilt cylinders Lift time (loaded) Lowering time (empty) Dump time L25 Electric Z-Kinematics Z-bar linkage providing high breakout force to movement to the fork frame thanks to Volvo's	allel lift with t bracket are d k tines and fr equipped with ion against d s s s	synchronous motor 14 he loading esigned for an ork tines end. n long guide ust and mud. P 1 6 4 2.5
Working Hydraulics Motor power (net) Linkage L25 Electric P-Kinematics The parallel linkage system offers 100% para fork. The linkage system and the attachment excellent visibility to the front attachment, for The Volvo Attachment Bracket P (parallel) is epins and an additional sealing ring for protect Linkage system Lift cylinders Tilt cylinders Lift time (loaded) Lowering time (empty) Dump time L25 Electric Z-Kinematics Z-bar linkage providing high breakout force to movement to the fork frame thanks to Volvo's Linkage system	allel lift with t bracket are d k tines and fr equipped with ion against d s s s	synchronous motor 14 he loading esigned for an ork tines end. hong guide ust and mud. P 1 6 4 2.5 and also paralle ematics.
Working Hydraulics Motor power (net) Linkage L25 Electric P-Kinematics The parallel linkage system offers 100% para fork. The linkage system and the attachment excellent visibility to the front attachment, for The Volvo Attachment Bracket P (parallel) is epins and an additional sealing ring for protect Linkage system Lift cylinders Tilt cylinders Lift time (loaded) Lowering time (empty) Dump time L25 Electric Z-Kinematics Z-bar linkage providing high breakout force to movement to the fork frame thanks to Volvo's Linkage system Lift cylinders	allel lift with t bracket are d k tines and fr equipped with ion against d s s s	synchronous motor 14 he loading esigned for an ork tines end. hong guide ust and mud. P 1 6 4 2.5 and also paralle ematics.
Working Hydraulics Motor power (net) Linkage L25 Electric P-Kinematics The parallel linkage system offers 100% para fork. The linkage system and the attachment excellent visibility to the front attachment, for The Volvo Attachment Bracket P (parallel) is epins and an additional sealing ring for protect Linkage system Lift cylinders Tilt cylinders Lift time (loaded) Lowering time (empty) Dump time L25 Electric Z-Kinematics Z-bar linkage providing high breakout force to movement to the fork frame thanks to Volvo's Linkage system Lift cylinders Tilt cylinders	allel lift with t bracket are d rk tines and fo equipped with ion against d s s s s	synchronous motor 14 he loading esigned for an ork tines end. or long guide ust and mud. P 1 6 4 2.5 and also paralle ematics.
Working Hydraulics Motor power (net) Linkage L25 Electric P-Kinematics The parallel linkage system offers 100% para fork. The linkage system and the attachment excellent visibility to the front attachment, for The Volvo Attachment Bracket P (parallel) is epins and an additional sealing ring for protect Linkage system Lift cylinders Tilt cylinders Lift time (loaded) Lowering time (empty) Dump time L25 Electric Z-Kinematics Z-bar linkage providing high breakout force to movement to the fork frame thanks to Volvo's Linkage system Lift cylinders Tilt cylinders Tilt cylinders Tilt cylinders Lift time (loaded)	allel lift with t bracket are d k tines and frequipped with cion against d s s s s	synchronous motor 14 he loading esigned for an ork tines end. hong guide ust and mud. P 1 6 4 2.5 and also paralle ematics.

Tires		
Size		335/80 R18
Rim		11 x 18
Brake system		11 × 10
Central wet disc brake, hydraulic activated serv applied hydraulically released) parking brake	ice brake and	SAHR (spring
Hydraulic system		
Thermal controlled oil circuit with integrated co Hydraulic control valve: double acting control va system. Flow independent and fully controllable	alve with three	
Working pressure max	MPa	23
Flow	l/min	55
3rd Hydraulic circuit pressure max	MPa	17.5
3rd Hydraulic circuit flow	l/min	55
Drivetrain		
Angle of oscillation	±°	10
Oscillation at wheel, max.	mm	240
Track	mm	1 410
Travel speed, forward/reverse		
1st gear	km/h	8
2nd gear	km/h	20
Steering System		
Hydrostatic steering. Central articulating-oscilla priority valve	ating joint. Ge	ar pump with
Steering cylinders		1
Working pressure	MPa	19
Maximum flow	l/min	55
Max articulation	±°	38
Cab		
Instrumentation: All important information is lefield of vision.	ocated in the	operator's
Sound Level		
Sound level in cab according to ISO 6396		
L_pA	dB	72
Sound level in cab, without cab fan		
L _{pA}	dB	59.6
External sound level according to ISO 6395 at 2000/14/EC	nd EU Noise I	Directive
L _{WA}	dB	89
External sound level		
L _{WA}	dB	86.3

Specifications

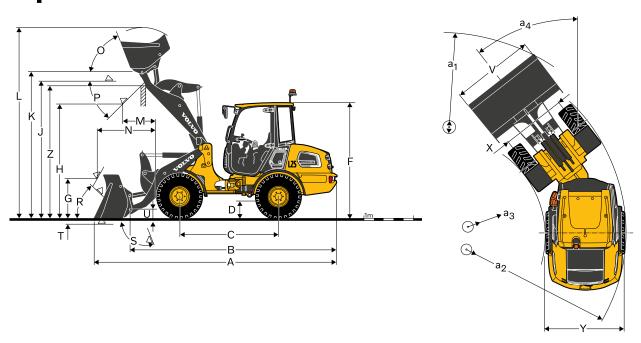


		General	Purpose	Light Material	4 in 1
Bucket type L25 Electric with P-Kinematics and 335/80R18 tires			The state of the s		
Capacity heaped	m³	0.9	1.0	1.2	0.8
Material density	kg/m³	1900	1 700	1300	2 000
Static tipping load, straight (ISO 14397)	kg	3 850	3 800	3 600	3 650
Static tipping load, full turn 38° (ISO 14397)	kg	3 450	3 400	3 250	3 250
Hydraulic lifting capacity, max.	kN	41	41	40	39
Breakout force	kN	37	34	30	37
A Total length	mm	5 320	5 370	5 300	5 320
L Lift height, max.	mm	4 175	4 245	4 300	4 170
V Bucket width	mm	1800	1800	1800	1800
a ₁ Clearance circle	mm	8 540	8 575	8 550	8 535
T Digging depth	mm	45	45	40	70
H Dump height, 45°	mm	2 340	2 290	2 340	2 320
M Reach at max. height	mm	810	860	810	780
N Reach, max.	mm	1 640	1 690	1 640	1 610
Operating weight	kg	4 900	4 900	5 000	5 050

DIME	DIMENSIONS					
	L25 Electric with P-Kinematics					
and 3	and 335/80 R18 tyres					
В	mm	4 280				
С	mm	2 050				
D	mm	290				
F	mm	2 480				
G	mm	690				
J	mm	2 980				
K	mm	3 140				
0	0	56				
Р	0	45				
R	۰	56				
S	۰	65				
U	mm	145				
Χ	mm	1 410				
Υ	mm	1740				
Z	mm	2 905				
аз	mm	2 100				
a ₂	mm	3 890				
a ₄	۰	±38				

L25 Electric P-Kinematics				
Data with loading fork Centre of gravity 500 mm		The state of the s		
Tipping load, full turn (ISO / DIS)	kg	2 625		
Payload according to EN 474-3, 60/80%	kg	1600/2100		

Specifications



		General	Purpose	Light Material	4 in 1
Bucket type L25 Electric with Z-Kinematics and 335/80R18 tires			The Hand		
Capacity heaped	m³	0.9	1.0	1.2	0.8
Material density	kg/m³	1800	1 600	1300	1900
Static tipping load, straight (ISO 14397)	kg	3 750	3 700	3 600	3 450
Static tipping load, full turn 38° (ISO 14397)	kg	3 350	3 300	3 250	3 100
Hydraulic lifting capacity, max.	kN	55	54.2	52.8	51.5
Breakout force	kN	54.5	47.5	42	51.5
A Total length	mm	5 445	5 375	5 480	5 480
L Lift height, max.	mm	4 125	4 170	4 260	4 080
V Bucket width	mm	1800	1800	1800	1800
a ₁ Clearance circle	mm	8 875	8 780	8 840	8 895
T Digging depth	mm	100	100	100	105
H Dump height, 45°	mm	2 495	2 425	2 355	2 470
M Reach at max. height	mm	750	825	905	775
N Reach, max.	mm	1 5 2 5	1600	1 675	1 545
Operating weight	kg	5270	5270	5310	5450

DIMENSIONS					
	L25 Electric with Z-Kinematics				
	and 335/80 R18 tyres				
В	mm	4 470			
С	mm	2 125			
D	mm	310			
F	mm	2 480			
G	mm	850			
J	mm	2 970			
K	mm	3 170			
0	0	70			
Р	0	45			
R	0	50			
S	0	96			
U	mm	200			
Χ	mm	1 410			
Υ	mm	1740			
Z	mm	2 880			
аз	mm	3 935			
a ₂	mm	2 155			
a4	۰	±38			

L25 Electric Z-Kinematics		
Data with loading fork Centre of gravity 500 mm		The state of the s
Tipping load, full turn (ISO / DIS)	kg	2 500
Payload according to EN 474-3, 60/80%	kg	1500/2000

Equipment

STANDARD EQUIPMENT		
	L20 Electric	L25 Electric
Drivetrain		
Full electric drive	•	•
Operator-selected 100% differential locks in both axles	•	•
Electric parking brake with hill hold function	•	•
Maintenance free wet brake system	•	•
Electric / Electronic control system		
Maintenance-free 48V battery - protected and embedded in the machine structure	•	•
6 Rack Battery System - 40kWh Gross Capacity	-	•
5 Rack Battery System - 33kWh Gross Capacity	•	-
6 kW On-board charger with Type 2 socket	•	•
Standard charging cable with 3 plugs (domestic - white, CEE plug blue and red (for 230VAC 16A 1 phase)	•	•
Maintenance-free 12V auxiliary battery	•	•
High quality connectors	•	•
Protected battery cut-off switch	•	•
In-cab 12V power socket	•	•
Full LED lights - Travel light equipment (Main Head Lights, Parking-, Rear-, Brake-, Hazard warning lights and direction indicators)		•
Full LED lights - Working lights (2 front and 2 rear)	•	•
Hydraulic system		
Gear-type pump	•	•
Electric-Hydraulic control valve three-spool system	•	•
3rd hydraulic circuit	•	•
Hydraulic couplings for 3rd hydraulic circuit		
Flow share function		
Instrumentation & controls		
Single lever including 3rd function - Electroproportional	•	•
12 Volt accessories socket		
Signal horn	•	•
Hazard warning switch	•	•
Jogwheel for menu navigation		
5 inch multicolor display		•
Digital information on 5 inch display	-	_
	_	_
Battery state of charge (SOC)		
Operating hours Differential locks	_	_
	•	
Battery charging	•	•
Indicators (left/right)	•	•
Main beam head lamp	•	•
Direction (forward/reverse)	•	•
Hydraulic oil temperature	•	•
Hydraulic oil filter	•	•
Parking brake	•	•
Jog-Dial for menu navigation and machine controls	•	•
Preset Work modes for different applications	•	•
Cruise control	•	•
Adjustable timer for cab heating	•	•

STANDARD EQUIPMENT		
	L20 Electric	L25 Electric
Safety		
Rotating beacon (foldable)	•	•
Audible reverse alarm	•	•
Anti-theft system	•	•
Cab, Exterior		
ROPS/FOPS-cab with flexible mountings	•	•
Adjustable steering column	•	•
DAB Radio preparation	•	•
Lockable door	•	•
All-round tinted safety glass	•	•
Windscreen wiper (front/rear)	•	•
Windscreen washer (front/rear)	•	•
Openable window on the right side	•	•
Door stops	•	•
External rear view mirrors (right/left)		
4-way adjustable operator's seat	•	•
Orange seat belt	•	
Sunvisor	•	•
Heater with air-filter and defroster (front/rear)		
Cab ventilation	•	
Storage box in cab		
Working Equipment		
Hydraulic P-Attachment bracket	•	•
7 pin electrical socket on boom (Sweeper preparation)	•	
Bucket level indicator	•	•
Carriage Body		
Fenders (front/rear)	•	•
Lockable engine hood	•	
Towing device	•	•
Lifting eyes		
Tying down eyes	•	•
Service and maintenance		
Tool kit	•	•
Official approval		
Quality: DIN/ISO 9001	•	•
Environment: DIN/ISO 14001		
Safety: CE compliant acc. Machinery Directive		
2006/42/EC and EN 474-series	·	·
ROPS ISO 3471	•	•
FOPS ISO 3449	•	•
Noise Emission Directive 2000/14/EC	•	•
EMC 2014/30/EC	•	•
Tipping load / Payload: ISO 14397-1	•	•
ECE R100 (approval of vehicles with regard to specific requirements for the electric power train)	•	•
Vehicle Homologation for public road traffic usage according German StVZO-Requirements	•	•

Equipment

	L20 Electric	L25 Electric
Electric / Electronic control system	1	
Fast charging machine preparation with weather protected socket	•	
Off Board Fast charger IP54 360A – 17.3kW Outdoor	•	•
Off Board Fast charger IP21 200A – 9.6kW Indoor	•	•
Off Board Fast charger IP21 360A – 17.3kW Indoor	•	
6 Rack Battery System - 40kWh Gross Capacity	•	-
Hydraulic system		
3rd function oil return line via filter	•	•
Leakage line direct to hydraulic tank	•	•
BIO degradable hydraulic oil	•	•
4th hydraulic circuit switched from 3rd function	•	•
Instrumentation & controls		
Boom Suspension System	•	•
Safety		
Safety brace	•	•
Rotating beacon (magnetic)	•	•
Safety valves on lift and tilt cylinders (hose rupture valves)	•	•
Audible reverse alarm 92dB (white noise)	•	•
Cab, Interior		
Programmable cab heater	•	•
DAB Radio with Bluetooth/USB and AUX connection	•	•
Air suspended and heated operator's seat	•	•
Heated rear view mirrors	•	•
Additional document box	•	•
Working Equipment		
Hydraulic Z-Attachment bracket	-	•
Carriage Body		
Headlight protection	•	•
Worklight protection	•	•
Rearlight protection	•	•
Rearlight protection	•	•

OPTIONAL EQUIPMENT		
	L20 Electric	L25 Electric
Wheel/Tires		
335/80R18	•	•
340/80R18	•	•
405/70R18	•	•
365/70R18	•	•
Other		
Special colour painting	•	•
Slow Moving Vehicule (SMV) warning triangle	•	•
Preparation for license plate front and/or rear	•	•
Attachments		
Forks with mechanical tines movements	•	•
Light Material bucket	•	•
Side-Tip bucket	•	•
Material Handling Arm	•	•
Multi-Purpose bucket	•	•
Grading bucket	•	•
Customer-Built Attachments	•	•
General Purpose bucket	•	•





SELECTION OF VOLVO OPTIONAL EQUIPMENT

Fast charging preparation



Boom Suspension System



Biodegradable hydraulic oil



Programmable cab heater



Choice of Parallel or Z-bar linkage (L25 Electric)



Choice of 33kWh or 40kWh battery pack (L20 Electric)



Not all products are available in all markets. Under our policy of continuous improvement, we reserve the right to change specifications and design without prior notice. The illustrations do not necessarily show the standard version of the machine.

V O L V O